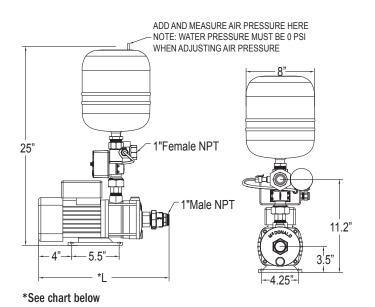
# SUBMITTAL DATA SHEET

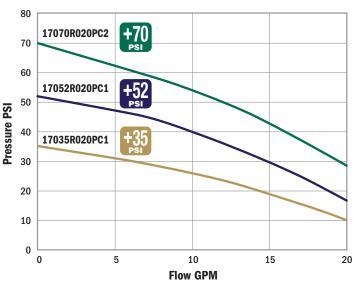
DuraMAC™ Booster Pumps Residential | Light Commercial | Commercial

## **DuraMAC™ - Residential Booster**



Not all boosting applications require complicated boosting systems. The DuraMAC™ Boosting system is simple, versatile, sophisticated, and reliable. Quite simply, it is the world's most versatile boosting system for commercial or irrigation use.





#### 20 Gallon/Minute (GPM) Max

DuraMAC™ Model	Pump Boost	Amps	Length "L"	Voltage	Power	Pressure Reducing Valve recommended for installation with incoming pressure greater than:
17035R020PC1	35 PSI	5.5	15.26"	120 - 60 Hz	1/2 HP	45 PSI
17052R020PC1	52 PSI	7.0	15.97"	120 - 60 Hz	3/4 HP	28 PSI
17070R020PC2	70 PSI	4.0	16.68"	230 - 60 Hz	1 HP	10 PSI (For use with holding tank)

Pressure tank required. See instruction manual for sizing information.

#### SUBMITTAL INFORMATION

- Water Pressure Boosting System for irrigation or light commercial use
- Easy set-up installation
- Digital control for three modes of operation
- Durable stainless steel and no-lead brass connections
- Two gallon pressure tank included

- TEFC single phase motor for quiet operation
- Electronics separated and sealed from waterway
- Pressure gauge included
- No-Lead brass check valve included
- Dry-Run protection

NO-LEAD: The weighted average of the wetted surface of this no-lead product contacted by consumable water contains less than one quarter of one percent (0.25%) lead.



A.Y. McDonald Mfg. Co. P.O. Box 508

Dubuque, IA 52004-0508

Toll Free: 1-800-292-2737 Fax: 1-800-832-9296 sales@aymcdonald.com www.aymcdonald.com

Hours: 7:00 a.m. - 5:00 p.m., CST

A.Y. McDonald considers the information on this assembly drawing correct when published. Item and option availability, including specifications, are subject to change without notice.

Submitted by:

<sup>\*</sup>Many plumbing codes do not recommend system pressure exceeding 80 PSI. Refer to local plumbing codes for maximum boosted pressure.

## SUBMITTAL DATA SHEET

DuraMAC™ Booster Pumps
Residential | Light Commercial | Commercial

## **DuraMAC™ - Residential Booster**



### **Sizing Information**

DuraMAC™ Booster Systems are designed to shut off when no flow is detected. Pump pressure boost should be added to current system pressure to determine total system pressure when boosted.

Example:
Household system pressure before boost = 30 PSI

30 + = \*Not Recomment

Household Total Pump Total Pressure After Boost **Models Available: Boost** 17035R020PC1 +35 +52 17052R020PC1 +70 17070R020PC2 65 35 Household Total Pump Total Pressure After Boost Pressure

Based on this example, the recommended model for this application is the 17035R020PC1.

For systems with fluctuating pressure, a pressure reducing valve is recommended to assure system pressure stays below 80 PSI.

### Sizing Chart

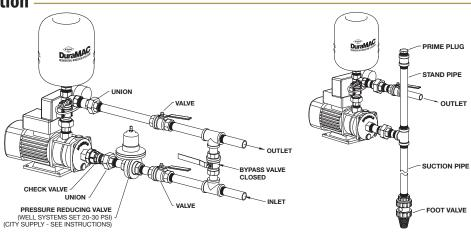
Total static pressure **DuraMAC**™ pump

Incoming Pressure (PSI)	17035R020PC1	17052R020PC1 +52	17070R020PC2 +70
60			
55	90	Nor	
50	85	RECO	
45	80	Nor RECON	MEN
40	75		"OED
35	70	87	
30	65	82	
25	60	77	
20	55	72	90
15	50	67	85
10	45	62	80

#### **Materials of Construction**

Impellers	304 Stainless Steel		
Pump Casing Inlet	301 Stainless Steel		
Pump Casing Outlet	301 Stainless Steel		
Pump Seal (stationary)	Silicon Carbide		
Pump Seal (rotating)	Carbon / NBR		
Diffuser	304 Stainless Steel		
Suction Check Valve	No-Lead Brass		
Pump Control Body	No-Lead Brass		

**Typical Installation** 



NO-LEAD: The weighted average of the wetted surface of this no-lead product contacted by consumable water contains less than one quarter of one percent (0.25%) lead.



A.Y. McDonald Mfg. Co. P.O. Box 508

Dubuque, IA 52004-0508

Toll Free: 1-800-292-2737 Fax: 1-800-832-9296

**Hours:** 7:00 a.m. - 5:00 p.m., CST

sales@aymcdonald.com www.aymcdonald.com

A.Y. McDonald considers the information on this assembly drawing correct when published. Item and option availability, including specifications, are subject to change without notice.