

IMPORTANT NOTICE - READ CAREFULLY 1" CTS to 3/4" CTS Adapter

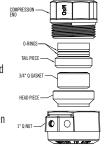
746920

Convert 1" CTS size Q fitting to 3/4" CTS size Q fitting. Conversion steps:

- 1. Remove 1" Q nut and gasket assembly
- 2. Remove 1" gasket from nut Gasket will no longer be used
- 3. Install adapter assembly as shown
- 4. Install 1" Q nut over adapter assembly

Fitting will now accept 3/4" CTS size Copper or PE tube. Tighten nut to stop for proper connection.

NOTE: Connection for cold water service only.



800-292-2737 | sales@aymcdonald.com | aymcdonald.com

3210-583



IMPORTANT NOTICE - READ CAREFULLY 1" CTS to 3/4" CTS Adapter

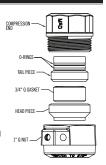
74692Q

Convert 1" CTS size Q fitting to 3/4" CTS size Q fitting. Conversion steps:

- 1. Remove 1" Q nut and gasket assembly
- 2. Remove 1" gasket from nut Gasket will no longer be used
- 3. Install adapter assembly as shown
- 4. Install 1" Q nut over adapter assembly

Fitting will now accept 3/4" CTS size Copper or PE tube. Tighten nut to stop for proper connection.

NOTE: Connection for cold water service only.



3210-583

800-292-2737 | sales@aymcdonald.com | aymcdonald.com

3/22



IMPORTANT NOTICE - READ CAREFULLY 1" CTS to 3/4" CTS Adapter

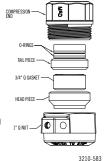
746920

Convert 1" CTS size Q fitting to 3/4" CTS size Q fitting. Conversion steps:

- 1. Remove 1" Q nut and gasket assembly
- 2. Remove 1" gasket from nut Gasket will no longer be used
- 3. Install adapter assembly as shown
- 4. Install 1" Q nut over adapter assembly

Fitting will now accept 3/4" CTS size Copper or PE tube. Tighten nut to stop for proper connection.

NOTE: Connection for cold water service only.



0.00

800-292-2737 | sales@aymcdonald.com | aymcdonald.com

IMPORTANT NOTICE - READ CAREFULLY

1" CTS to 3/4" CTS Adapter



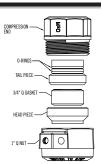
74692Q

Convert 1" CTS size Q fitting to 3/4" CTS size Q fitting. Conversion steps:

- 1. Remove 1" Q nut and gasket assembly
- 2. Remove 1" gasket from nut Gasket will no longer be used
- 3. Install adapter assembly as shown
- 4. Install 1" Q nut over adapter assembly

Fitting will now accept 3/4" CTS size Copper or PE tube. Tighten nut to stop for proper connection.

NOTE: Connection for cold water service only.



3210-583

Mc Donald

IMPORTANT NOTICE - READ CAREFULLY 1" CTS to 3/4" CTS Adapter

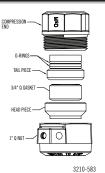
746920

Convert 1" CTS size Q fitting to 3/4" CTS size Q fitting. Conversion steps:

- 1. Remove 1" Q nut and gasket assembly
- 2. Remove 1" gasket from nut Gasket will no longer be used
- 3. Install adapter assembly as shown
- 4. Install 1" Q nut over adapter assembly

Fitting will now accept 3/4" CTS size Copper or PE tube. Tighten nut to stop for proper connection.

NOTE: Connection for cold water service only.



800-292-2737 | sales@aymcdonald.com | aymcdonald.com



IMPORTANT NOTICE - READ CAREFULLY 1" CTS to 3/4" CTS Adapter

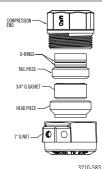
74692Q

Convert 1" CTS size Q fitting to 3/4" CTS size Q fitting. Conversion steps:

- 1. Remove 1" Q nut and gasket assembly
- 2. Remove 1" gasket from nut Gasket will no longer be used
- 3. Install adapter assembly as shown
- 4. Install 1" Q nut over adapter assembly

Fitting will now accept 3/4" CTS size Copper or PE tube. Tighten nut to stop for proper connection.

NOTE: Connection for cold water service only.



800-292-2737 | sales@aymcdonald.com | aymcdonald.com

3/22



IMPORTANT NOTICE - READ CAREFULLY

1" CTS to 3/4" CTS Adapter

74692Q

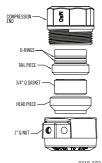
Convert 1" CTS size Q fitting to 3/4" CTS size Q fitting.

 $Conversion \ steps:$

- 1. Remove 1" Q nut and gasket assembly
- 2. Remove 1" gasket from nut Gasket will no longer be used
- 3. Install adapter assembly as shown
- 4. Install 1" Q nut over adapter assembly

Fitting will now accept 3/4" CTS size Copper or PE tube. Tighten nut to stop for proper connection.

NOTE: Connection for cold water service only.



800-292-2737 | sales@aymcdonald.com | aymcdonald.com

3210-583



IMPORTANT NOTICE - READ CAREFULLY

1" CTS to 3/4" CTS Adapter

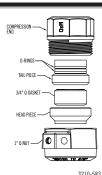
74692Q

Convert 1" CTS size Q fitting to 3/4" CTS size Q fitting. Conversion steps:

- 1. Remove 1" Q nut and gasket assembly
- 2. Remove 1" gasket from nut Gasket will no longer be used
- 3. Install adapter assembly as shown
- 4. Install 1" Q nut over adapter assembly

Fitting will now accept 3/4" CTS size Copper or PE tube. Tighten nut to stop for proper connection.

NOTE: Connection for cold water service only.



800-292-2737 | sales@aymcdonald.com | aymcdonald.com



IMPORTANT NOTICE - READ CAREFULLY 1" CTS to 3/4" CTS Adapter



IMPORTANT NOTICE - READ CAREFULLY 1" CTS to 3/4" CTS Adapter



WARNING: It is unlawful in CALIFORNIA & VERMONT (effective 1/1/2010); MARYLAND (effective 1/1/2012); LOUISIANA (effective 1/1/2013) and the UNITED STATES OF AMERICA (effective 1/4/2014) to use any product in the installation or repair of any public water system or any plumbing in a facility or system that provides water for human consumption if the wetted surface area of the product has a weighted average lead content greater than 0.25%. This prohibition does not extend to service saddles used in California, Louisiana or under USA Public Law 111-380.

3210-583

800-292-2737 | sales@avmcdonald.com | avmcdonald.com

3/22



IMPORTANT NOTICE - READ CAREFULLY



IMPORTANT NOTICE - READ CAREFULLY 1" CTS to 3/4" CTS Adapter



WARNING: It is unlawful in CALIFORNIA & VERMONT (effective 1/1/2010); MARYLAND (effective 1/1/2012); LOUISIANA (effective 1/1/2013) and the UNITED STATES OF AMERICA (effective 1/4/2014) to use any product in the installation or repair of any public water system or any plumbing in a facility or system that provides water for human consumption if the wetted surface area of the product has a weighted average lead content greater than 0.25%. This prohibition does not extend to service saddles used in California, Louisiana or under USA Public Law 111-380.

800-292-2737 | sales@aymcdonald.com | aymcdonald.com

3/22



IMPORTANT NOTICE - READ CAREFULLY 1" CTS to 3/4" CTS Adapter



WARNING: It is unlawful in CALIFORNIA & VERMONT (effective 1/1/2010); MARYLAND (effective 1/1/2012); LOUISIANA (effective 1/1/2013) and the UNITED STATES OF AMERICA (effective 1/4/2014) to use any product in the installation or repair of any public water system or any plumbing in a facility or system that provides water for human consumption if the wetted surface area of the product has a weighted average lead content greater than 0.25%. This prohibition does not extend to service saddles used in California, Louisiana or under USA Public Law 111-380.

3210-583

800-292-2737 | sales@aymcdonald.com | aymcdonald.com

3/22



IMPORTANT NOTICE - READ CAREFULLY 1" CTS to 3/4" CTS Adapter



WARNING: It is unlawful in CALIFORNIA & VERMONT (effective 1/1/2010); MARYLAND (effective 1/1/2012); LOUISIANA (effective 1/1/2013) and the UNITED STATES OF AMERICA (effective 1/4/2014) to use any product in the installation or repair of any public water system or any plumbing in a facility or system that provides water for human consumption if the wetted surface area of the product has a weighted average lead content greater than 0.25%. This prohibition does not extend to service saddles used in California, Louisiana or under USA Public Law 111-380.



WARNING: It is unlawful in CALIFORNIA & VERMONT (effective 1/1/2010); MARYLAND (effective 1/1/2012); LOUISIANA (effective 1/1/2013) and the UNITED STATES OF AMERICA (effective 1/4/2014) to use any product in the installation or repair of any public water system or any plumbing in a facility or system that provides water for human consumption if the wetted surface area of the product has a weighted average lead content greater than 0.25%. This prohibition does not extend to service saddles used in California, Louisiana or under USA Public Law 111-380.

800-292-2737 | sales@avmcdonald.com | avmcdonald.com

1" CTS to 3/4" CTS Adapter



WARNING: It is unlawful in CALIFORNIA & VERMONT (effective 1/1/2010); MARYLAND (effective 1/1/2012); LOUISIANA (effective 1/1/2013) and the UNITED STATES OF AMERICA (effective 1/4/2014) to use any product in the installation or repair of any public water system or any plumbing in a facility or system that provides water for human consumption if the wetted surface area of the product has a weighted average lead content greater than 0.25%. This prohibition does not extend to service saddles used in California, Louisiana or under USA Public Law 111-380.

800-292-2737 | sales@aymcdonald.com | aymcdonald.com



IMPORTANT NOTICE - READ CAREFULLY 1" CTS to 3/4" CTS Adapter



WARNING: It is unlawful in CALIFORNIA & VERMONT (effective 1/1/2010); MARYLAND (effective 1/1/2012); LOUISIANA (effective 1/1/2013) and the UNITED STATES OF AMERICA (effective 1/4/2014) to use any product in the installation or repair of any public water system or any plumbing in a facility or system that provides water for human consumption if the wetted surface area of the product has a weighted average lead content greater than 0.25%. This prohibition does not extend to service saddles used in California, Louisiana or under USA Public Law 111-380.

800-292-2737 | sales@aymcdonald.com | aymcdonald.com



IMPORTANT NOTICE - READ CAREFULLY 1" CTS to 3/4" CTS Adapter



WARNING: It is unlawful in CALIFORNIA & VERMONT (effective 1/1/2010); MARYLAND (effective 1/1/2012); LOUISIANA (effective 1/1/2013) and the UNITED STATES OF AMERICA (effective 1/4/2014) to use any product in the installation or repair of any public water system or any plumbing in a facility or system that provides water for human consumption if the wetted surface area of the product has a weighted average lead content greater than 0.25%. This prohibition does not extend to service saddles used in California, Louisiana or under USA Public Law 111-380.

3210-583 3/22

3210-583