

IMPORTANT NOTICE - READ CAREFULLY

1" CTS to 3/4" CTS Adapter

74692T

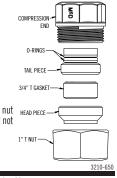
Convert 1" CTS size T fitting to 3/4" CTS size T fitting. Conversion stens-

- 1. Remove 1" T nut and gasket assembly
- 2. Remove 1" gasket from nut Gasket will no longer be used
- 3. Install adapter assembly as shown
- 4. Install 1" T nut over adapter assembly

Fitting will now accept 3/4" CTS size Copper or PE tube. Tighten nut to the following minimum torque. Over torquing by 5-10 ft-lbs will not affect connection.

3/4" size 50 ft-lbs

NOTE: Connection for cold water service only.



800.292.2737 | sales@aymcdonald.com | aymcdonald.com

4/22

4/22



IMPORTANT NOTICE - READ CAREFULLY 1" CTS to 3/4" CTS Adapter

74692T

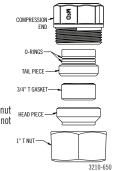
Convert 1" CTS size T fitting to 3/4" CTS size T fitting. Conversion steps:

- 1. Remove 1" T nut and gasket assembly
- 2. Remove 1" gasket from nut Gasket will no longer be used
- 3. Install adapter assembly as shown
- 4. Install 1" T nut over adapter assembly

Fitting will now accept 3/4" CTS size Copper or PE tube. Tighten nut to the following minimum torque. Over torquing by 5-10 ft-lbs will not

3/4" size 50 ft-lbs

NOTE: Connection for cold water service only.



800.292.2737 | sales@aymcdonald.com | aymcdonald.com



IMPORTANT NOTICE - READ CAREFULLY

1" CTS to 3/4" CTS Adapter

74692T

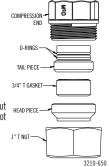
Convert 1" CTS size T fitting to 3/4" CTS size T fitting Conversion steps:

- 1. Remove 1" T nut and gasket assembly
- 2. Remove 1" gasket from nut Gasket will no longer be used
- 3. Install adapter assembly as shown
- 4. Install 1" T nut over adapter assembly

Fitting will now accept 3/4" CTS size Copper or PE tube. Tighten nut to the following minimum torque. Over torquing by 5-10 ft-lbs will not affect connection.

3/4" size 50 ft-lbs

NOTE: Connection for cold water service only.



800.292.2737 | sales@aymcdonald.com | aymcdonald.com

4/22

4/22



IMPORTANT NOTICE - READ CAREFULLY 1" CTS to 3/4" CTS Adapter

74692T

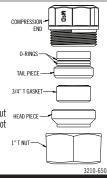
Convert 1" CTS size T fitting to 3/4" CTS size T fitting. Conversion steps:

- 1. Remove 1" T nut and gasket assembly
- 2. Remove 1" gasket from nut Gasket will no longer be used
- 3. Install adapter assembly as shown
- 4. Install 1" T nut over adapter assembly

Fitting will now accept 3/4" CTS size Copper or PE tube. Tighten nut to the following minimum torque. Over torquing by 5-10 ft-lbs will not affect connection.

3/4" size 50 ft-lbs

NOTE: Connection for cold water service only.





IMPORTANT NOTICE - READ CAREFULLY

1" CTS to 3/4" CTS Adapter

74692T

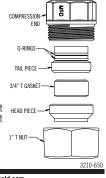
Convert 1" CTS size T fitting to 3/4" CTS size T fitting. Conversion steps

- 1. Remove 1" T nut and gasket assembly
- 2. Remove 1" gasket from nut Gasket will no longer be used
- 3. Install adapter assembly as shown
- 4. Install 1" T nut over adapter assembly

Fitting will now accept 3/4" CTS size Copper or PE tube. Tighten nut to the following minimum torque. Over torquing by 5-10 ft-lbs will not affect connection

3/4" size 50 ft-lbs

NOTE: Connection for cold water service only.



800.292.2737 | sales@aymcdonald.com | aymcdonald.com

4/22



IMPORTANT NOTICE - READ CAREFULLY

1" CTS to 3/4" CTS Adapter

74692T

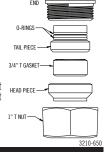
Convert 1" CTS size T fitting to 3/4" CTS size T fitting. Conversion steps:

- 1. Remove 1" T nut and gasket assembly
- 2. Remove 1" gasket from nut Gasket will no longer be used
- 3. Install adapter assembly as shown
- 4. Install 1" T nut over adapter assembly

Fitting will now accept 3/4" CTS size Copper or PE tube. Tighten nut to the following minimum torque. Over torquing by 5-10 ft-lbs will not

3/4" size 50 ft-lbs

NOTE: Connection for cold water service only.



Nº

800.292.2737 | sales@aymcdonald.com | aymcdonald.com



IMPORTANT NOTICE - READ CAREFULLY

1" CTS to 3/4" CTS Adapter

74692T

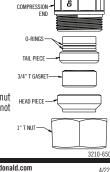
Convert 1" CTS size T fitting to 3/4" CTS size T fitting. Conversion steps:

- 1. Remove 1" T nut and gasket assembly
- 2. Remove 1" gasket from nut Gasket will no longer be used
- 3. Install adapter assembly as shown
- 4. Install 1" T nut over adapter assembly

Fitting will now accept 3/4" CTS size Copper or PE tube. Tighten nut to the following minimum torque. Over torquing by 5-10 ft-lbs will not affect connection

3/4" size 50 ft-lbs

NOTE: Connection for cold water service only.



800.292.2737 | sales@aymcdonald.com | aymcdonald.com



IMPORTANT NOTICE - READ CAREFULLY 1" CTS to 3/4" CTS Adapter

74692T

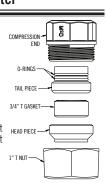
Convert 1" CTS size T fitting to 3/4" CTS size T fitting. Conversion steps:

- 1. Remove 1" T nut and gasket assembly
- 2. Remove 1" gasket from nut Gasket will no longer be used
- 3. Install adapter assembly as shown
- 4. Install 1" T nut over adapter assembly

Fitting will now accept 3/4" CTS size Copper or PE tube. Tighten nut to the following minimum torque. Over torquing by 5-10 ft-lbs will not affect connection.

3/4" size 50 ft-lbs

NOTE: Connection for cold water service only.





WARNING: It is unlawful in CALIFORNIA & VERMONT (effective 1/1/2010); MARYLAND (effective 1/1/2012); LOUISIANA (effective 1/1/2013) and the UNITED STATES OF AMERICA (effective 1/4/2014) to use any product in the installation or repair of any public water system or any plumbing in a facility or system that provides water for human consumption if the wetted surface area of the product has a weighted average lead content greater than 0.25%. This prohibition does not extend to service saddles used in California, Louisiana or under USA Public Law 111-380.

3210-650

800.292.2737 | sales@aymcdonald.com | aymcdonald.com

4/22



IMPORTANT NOTICE - READ CAREFULLY

1" CTS to 3/4" CTS Adapter



WARNING: It is unlawful in CALIFORNIA & VERMONT (effective 1/1/2010); MARYLAND (effective 1/1/2012); LOUISIANA (effective 1/1/2013) and the UNITED STATES OF AMERICA (effective 1/4/2014) to use any product in the installation or repair of any public water system or any plumbing in a facility or system that provides water for human consumption if the wetted surface area of the product has a weighted average lead content greater than 0.25%. This prohibition does not extend to service saddles used in California, Louisiana or under USA Public Law 111-380.

3210-65

800.292.2737 | sales@aymcdonald.com | aymcdonald.com

4/22



IMPORTANT NOTICE - READ CAREFULLY

1" CTS to 3/4" CTS Adapter



WARNING: It is unlawful in CALIFORNIA & VERMONT (effective 1/1/2010); MARYLAND (effective 1/1/2012); LOUISIANA (effective 1/1/2013) and the UNITED STATES OF AMERICA (effective 1/4/2014) to use any product in the installation or repair of any public water system or any plumbing in a facility or system that provides water for human consumption if the wetted surface area of the product has a weighted average lead content greater than 0.25%. This prohibition does not extend to service saddles used in California, Louisiana or under USA Public Law 111-380.

3210-650

800.292.2737 l sales@aymcdonald.com l aymcdonald.com

4/22



IMPORTANT NOTICE - READ CAREFULLY

1" CTS to 3/4" CTS Adapter



WARNING: It is unlawful in CALIFORNIA & VERMONT (effective 1/1/2010); MARYLAND (effective 1/1/2012); LOUISIANA (effective 1/1/2013) and the UNITED STATES OF AMERICA (effective 1/4/2014) to use any product in the installation or repair of any public water system or any plumbing in a facility or system that provides water for human consumption if the wetted surface area of the product has a weighted average lead content greater than 0.25%. This prohibition does not extend to service saddles used in California, Louisiana or under USA Public Law 111-380.



IMPORTANT NOTICE - READ CAREFULLY 1" CTS to 3/4" CTS Adapter



WARNING: It is unlawful in CALIFORNIA & VERMONT (effective 1/1/2010); MARYLAND (effective 1/1/2012); LOUISIANA (effective 1/1/2013) and the UNITED STATES OF AMERICA (effective 1/4/2014) to use any product in the installation or repair of any public water system or any plumbing in a facility or system that provides water for human consumption if the wetted surface area of the product has a weighted average lead content greater than 0.25%. This prohibition does not extend to service saddles used in California, Louisiana or under USA Public Law 111-380.

2210 CE

800.292.2737 | sales@aymcdonald.com | aymcdonald.com

4/22



IMPORTANT NOTICE - READ CAREFULLY

1" CTS to 3/4" CTS Adapter



WARNING: It is unlawful in CALIFORNIA & VERMONT (effective 1/1/2010); MARYLAND (effective 1/1/2012); LOUISIANA (effective 1/1/2013) and the UNITED STATES OF AMERICA (effective 1/4/2014) to use any product in the installation or repair of any public water system or any plumbing in a facility or system that provides water for human consumption if the wetted surface area of the product has a weighted average lead content greater than 0.25%. This prohibition does not extend to service saddles used in California, Louisiana or under USA Public Law 111-380.

3210-65

800.292.2737 | sales@aymcdonald.com | aymcdonald.com

4/22



IMPORTANT NOTICE - READ CAREFULLY

1" CTS to 3/4" CTS Adapter



WARNING: It is unlawful in CALIFORNIA & VERMONT (effective 1/1/2010); MARYLAND (effective 1/1/2012); LOUISIANA (effective 1/1/2013) and the UNITED STATES OF AMERICA (effective 1/4/2014) to use any product in the installation or repair of any public water system or any plumbing in a facility or system that provides water for human consumption if the wetted surface area of the product has a weighted average lead content greater than 0.25%. This prohibition does not extend to service saddles used in California, Louisiana or under USA Public Law 111-380.

3210-650

800.292.2737 | sales@aymcdonald.com | aymcdonald.com

4/2



IMPORTANT NOTICE - READ CAREFULLY

1" CTS to 3/4" CTS Adapter



WARNING: It is unlawful in CALIFORNIA & VERMONT (effective 1/1/2010); MARYLAND (effective 1/1/2012); LOUISIANA (effective 1/1/2013) and the UNITED STATES OF AMERICA (effective 1/4/2014) to use any product in the installation or repair of any public water system or any plumbing in a facility or system that provides water for human consumption if the wetted surface area of the product has a weighted average lead content greater than 0.25%. This prohibition does not extend to service saddles used in California, Louisiana or under USA Public Law 111-380.

3210-650